# LCS/LCS-U

### **Signal Tower**









# Versatile LED Signal Tower, featuring high quality with low price.



PATLITE's original dual reflection system with its exclusive hybrid prism-cut lens and 5 color LED modules creates a bright, distinctive and even illumination.



High visibility from any angle

### **FEATURES**

- PATLITE's exclusive hybrid prism-cut lens designed for enhanced visibility from any direction and distance.
- Original Dual Reflection System for enhanced light diffusion; creating bright, distinctive illumination while saving energy.
- Direct or pole mount installation.
- Color-coordinated wiring corresponding to the lens color for guick wiring and verification.
- Interchangeable LED Modules requires no re-wiring, even after installation.
- Main body made of ABS resin with superior resistance to impact and heat.
- Lens is made of superior impact resistant and light translucent AS resin.
   Available Colors are in Red, Amber, Green, Blue, and Clear/White.
- Has the CE mark and conforms to the requirements for the EC directive.
- Is a UL Recognized Component (File No. E215660).

### AVAILABLE BY SPECIAL ORDER

- · Cable: Versatile and flexible 3m cable.
- Body Color: Silver (LCS-U)
- All Clear Lenses: Distinctive color recognition when operated with clear lenses (B0738 type)
- · Available Colors: Red, Amber, Green, Blue, White

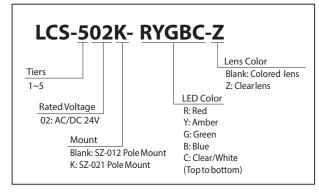
# Easy to add and remove • When adding or removing modules, the center shaft that matches the amount of tiers has to be purchased. Interchangeable LED Modules Changeable color sequence: Easy to add/remove up to 5 colored modules even after installation. Note: LED modules of the same color within a signal tower will light up simultaneously.

The LED Module colors correspond to the

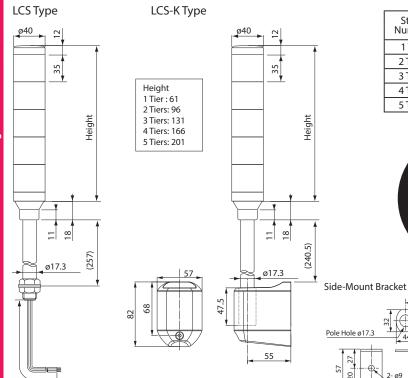
wiring, so re-wiring is not necessary.

Wiring doesn't change

### How to Order



### Dimensions



### Specifications

	Stack Number	Model	Rated Voltage	Power Consumption	Mass	
					LCS	LCS-K
ĺ	1 Tier	LCS-102	AC/DC 24V	0.7W	420g	540g
	2 Tiers	LCS-202		1.4W	450g	570g
	3 Tiers	LCS-302		2.0W	480g	600g
	4 Tiers	LCS-402		2.6W	510g	_
	5 Tiers	LCS-502		3.2W	540g	_



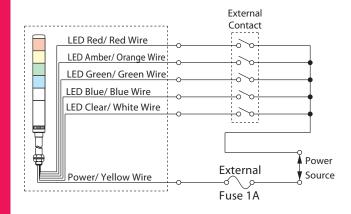


## Wiring

Wire Exit: about 1,150

• AC/DC 24V Lighting Type

• DC 24V NPN Type



### Lead-wire color coordination table

(Unit: mm)

LED Unit Color	Lead Wire Color		
Red	Red		
Amber	Orange		
Green	Green		
Blue	Blue		
Clear/White	White		

Alarm Sounds	Lead Wire Color		
Buzzer 1	Purple		
Buzzer 2	Skyblue		

Signal Line voltage and current per LED Module

		LED		Alarm	
Model Voltag		Signal Line Current		Signal	Inrush
Type	Voltage	R, Y	G, B, C	Line Current	Current
LCS AC/DC 2	AC/DC 24V	30mA	25mA	40mA	250mA

• DC 24V PNP Type

